
## Whites Dental A Patient's Guide to Invisalign London's Leading Invisalign Dentists Over 1,000 Invisalign Cases



## Leading Invisalign Dentists

### **Dr Elliot**



- One of UKs Leading Invisalign & Cosmetic dentists
- Top 1% of Invisalign providers in the world - over 1,000 cases
- Invisalign trainer lectures and trains other dentists
- Smile Makeover expert
  - $_{\odot}$  25 years of cosmetic experience
  - UKs first few pioneer dentists for Porcelain Veneers
- Post grad training in Orthodontics

## Leading Invisalign Dentists

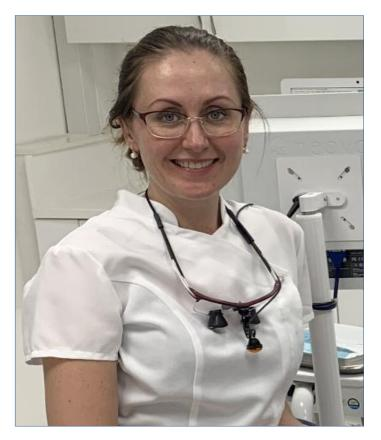
### **Dr Sarmite**



- Leading Orthodontic dentist
  - Hundreds of teeth straightening cases
  - Expert in Invisible and Fixed braces
- MSc in Orthodontics
- Full smile makeover expert
  - Composite Bonding
  - Cosmetic Veneers & Crowns
- Expert in Full Mouth Rehabilitations

## Leading Invisalign Dentists

### Dr Xenia



- Dedicated Invisalign dentist specialises in complex and full cases
- Smile Makeover expert
  - Composite Bonding
  - Cosmetic Crowns and Veneers
  - Facial Aesthetics
- MSc in facial regenerative treatments


# Straighter Smile in 4-6 Months ...

Create The Smile You Have Always Wanted ...

- 1. Invisalign Process Start to End
- 2. Smile Refinement
- 3. Retention
- 4. Results
- 5. Prices

# 1. Invisalign Process The Consultation

During the Invisalign Consultation, we will -



- Assess you for suitability
- Provide you treatment options
- Discuss likely treatment duration
- Give you a fixed treatment price

We will also take records of your teeth and conduct an assessment of your teeth and gums.

# 1. Invisalign Process The ClinCheck

- Once you are happy to proceed, we will submit your details to Invisalign
- ClinCheck Invisalign will run their digital treatment plan software to simulate your smile on completion of the treatment
- You can view the ClinCheck results to see what your smile will look like on completion
- Invisalign will then custom manufacture aligners to straighten your teeth

ClinCheck usually takes 2 weeks. Making aligners typically takes 4 weeks.

# 1. Invisalign Process Living With Invisalign

Invisalign aligners are very discreet and virtually invisible to others



- Aligners need to be worn
  22 hours a day
- They should be removed for eating and drinking
- Each aligner is worn for 7-14 days and then the next one inserted


1. Invisalign Process Treatment Duration

> Invisalign aligners are designed to have minimal impact on your lifestyle – whether that be socially or at work.

- Most cases take 4-6 months with correct wear and use of aligner chewies
- Complex cases can take 15 months

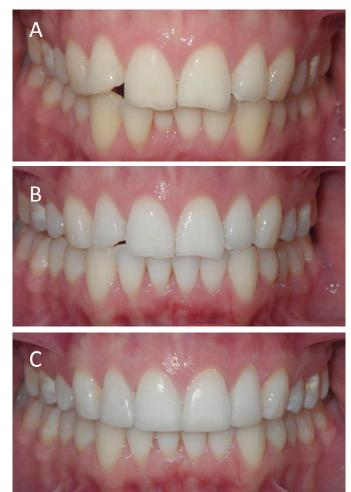
## 2. Smile Refinement

Refinement At End of The Treatment Your teeth should now be aligned and the bite correct, reflecting the ClinCheck results. You can further perfect your smile with -



- Composite bonding is common at this stage to correct minor teeth imperfections that remain - such as uneven edges
- Veneers also help to
  reshape the odd tooth to
  complete a perfect smile

## 2. Smile Refinement Invisalign & Composite Bonding



A. Before Invisalign.

### B. After Invisalign.

C. After Invisalign & Composite Bonding.

## 2. Smile Refinement Invisalign & Composite Bonding



### A. Before Invisalign.



### B. After Invisalign.



C. After Invisalign & Composite Bonding.

## 3. Retention

### Maintaining Straight Teeth

This is the most important part, otherwise your straightened teeth won't last. There are 3 retention options

- Essix retainers
- Vivera retainers
- Fixed retainers

# 3. Retention Essix Retainers



- These are basic retainers that most dentists supply
- They need to be worn every night or the teeth will move back
- Some teeth may still move a little

# 3. Retention Vivera Retainers



- They are stronger, will last years and are the best retainers that you can buy
- They come as sets of 6 retainers - 3 upper and 3 lower
- They are made by Invisalign

## 3. Retention

## **Fixed Retainers**

Problem with removable retainers is they won't totally prevent rotations from relapsing and teeth can move during the day when you aren't wearing them.





### **Best Practice**

- Fixed retainers to hold the front 6 teeth long term
- + 3 sets of Vivera retainers to maintain the arch width of the back teeth
- Usually only a lower fixed retainer is recommended

# 4. Results Life Changing Results

#### Case 1



#### Case 2







5. Prices	
Fixed Treatment Prices	5
Invisalign (1-7 aligners)	£1,595
Invisalign (8-14 aligners)	£2,595
Invisalign (15-30 aligners)	£3,295 - £3,595
Fixed Retainer (each)	£250
Vivera Retainers (3 set)	£460

All Invisalign treatments come with complementary Zoom (3 gel) teeth whitening and Essix retainers worth a total of £299.

## 5. Payment Options Self Funded or 0% Finance Self Funded

- £350 (non-refundable) once you decide to go ahead
- £950 to manufacture the aligners
- Balance paid in equal instalments over the duration of the treatment.

#### **0% Finance**

- £350 (non-refundable) once you decide to go ahead
- Balance paid using 0% Finance over 6-12 months
- E.g. £1,595: £350 + £104/month over 12 month

We will send a link to your phone. Finance application is completed and approved in 2-3 minutes on your phone.

### Spread the cost with 0% finance.

We guarantee to impress you with exceptional patient care and service.

Experience you can trust.

# **Before & After Gallery**

## 1. Gappy smile







## 2. Severe crowding



### 2. After Invisalign (life changing) Severe crowding



### 3. Mild crowding, irregular teeth



### 3. After Invisalign – no crowding, still irregular Mild crowding, irregular teeth



### 3. After Invisalign & Composite Bonding Mild crowding, irregular teeth



## 4. Overlapping, twisted teeth



### 4. After Invisalign & Composite Bonding Overlapping twisted teeth



### 5. Twisted, irregular teeth



### 5. After Invisalign & Composite Bonding Twisted, irregular teeth



## 6. Gappy and scissor bite



### 6. After Invisalign & Veneers Gappy and scissor bite



### 7. Uneven and mild crowding



### 7. After Invisalign & Composite Bonding Uneven and mild crowding



## 8. Crooked chipped teeth



### 8. After Invisalign & Composite Bonding Crooked chipped teeth



# Smile With Confidence!